# DCC Sounds for the Bowser PCC Streetcar Model By Fred Miller

The PCC Streetcar model released by Bowser<sup>®</sup> is a nicely designed replica of a post-war All-Electric PCC car. This model of the Presidents Council (PCC) design is preserved in a number of Trolley Museums as well as restored/upgraded versions on the F-Line of the San Francisco Municipal Railway. Bowser<sup>®</sup> has released the model in a number of different authentic city paint schemes.



Sound Equipped Bowser All-Electric PCC Car on Author's Layout

Based on earlier experience implementing DCC sounds in some of my other traction equipment, I decided to do a custom sound installation for this car. My earlier "generic" trolley sounds and the Peter Witt Streetcar sounds were not appropriate for the PCC streetcar. This article describes my sound installation in a car provided by CustomTraxx<sup>®</sup> which was equipped with a Train Control Systems<sup>®</sup> (TCS) M4T<sup>™</sup> motor decoder. This decoder was developed by TCS in conjunction with CustomTraxx<sup>®</sup> specifically for the PCC car. Other motor decoders can be used with the PCC, including the Digitrax SDN144<sup>™</sup> combination motor and sound decoder.




After selecting the model, the next step was to acquire the appropriate sounds. Since I did not have the opportunity to record the sounds from an All-Electric PCC, I put out a quest in various Internet discussion groups for help. A number of people responded and I took advantage of the generous offers to use sounds recorded by George Huckaby of CustomTraxx® and Dennis Cramer of the Pennsylvania Trolley Museum®. George had recordings of various cars on the San Francisco F-Line and Dennis captured sounds from restored Car No.2711 at the museum. See Footnote 1 These original sounds needed substantial clipping and editing to

make them useful for my Sound Project. This was accomplished using WavePad™ Audio Editing software. The actual program code to run in the Digitrax® SFX sound decoders was developed using the author's SPJHelper. See Footnote 2

#### DCC Sounds for the Bowser PCC Streetcar Model

After the software was developed and the sounds were edited, the software project was ready to download into a Digitrax® SFX sound decoder using the Digitrax SoundLoader software. I decided to use the inexpensive Digitrax<sup>®</sup> Soundbug<sup>™</sup> (SFX004), which fits very nicely into the model right on top of the TCS M4T™ motor decoder mounted in the rear of the car. The



SoundBug over Motor Decoder

Digitrax<sup>®</sup> Soundbug™ can be purchased from various retailers for less than \$45. Clipping off the extended pins on the 8-pin plug, normally used to attach the



Soundbug™ to a 165 series Digitrax® motor decoder, made the profile better to fit in the car. Power leads can be soldered to the two large hole pads. I did shorten the leads to the capacitor and insulated all exposed areas with Liquid Tape TM and stuck it right on top of the SoundBug.


The Bowser® PCC model does not provide a speaker enclosure in the frame as do some of the other car manufacturers, so I had to develop my own. I found that a 0.62" (16 mm) 8 Ohm, 0.1-Watt speaker available from a number of DCC retailers for less than \$10 would fit just behind the motorman in the front of the car. Although plastic enclosures are also available for these speakers I built my own out of 21/32" brass tubing 8 mm long and a soldered brass backing sheet. The 0.62" speaker fits nicely into the tubing. Further trimming of car interior castings might make it possible



Installed Speaker


to fit a larger speaker but to my ears, the improvement in sound wasn't worth the extra surgery. Most of the sounds I have implemented are at the higher frequencies so the small speakers do just fine. Two holes were drilled at the back of the enclosure and subsequently sealed. The

speaker with enclosure was ACC'd into the front of the car.



I have also found that reading/writing CVs and loading sound files to a sound

decoder is much improved if the motor decoder can be disconnected. The photo shows my plug and socket addition to the top circuit board to isolate the sound decoder when desired. The "plugs" are simply tapped off the back soldering spots for the provided DCC plug.



Motor Lead tap for Soundbug

The Sound Project I developed for the PCC car includes a variety of sounds from the prototype cars and my own sound collection. Throttle Function keys operate sounds for gongs, doors, and crossing horns. Motor/track sounds are matched to the throttle settings. (Unfortunately the track sounds are not varied when the MT4 special start/stop function key is used. This is because those speed settings are internal to the MT4™ decoder and are not represented as DCC throttle speed commands.) Two different gongs are provided (F-Line and PTM Museum cars) and two strikes are automatically played with Function Key F2. The All-Electric PCC car did not have an air pump compressor, however the sounds of a Motor Generator

#### DCC Sounds for the Bowser PCC Streetcar Model

are included in the sound set and run continually with special start and stop sounds when the DCC address is selected/unselected. Farebox coin clinks and voice announcements are randomly issued at door open/close cycles using Function Key F4 when the car is at rest. The same Function Key will issue track squeals when the car is in motion. Standard horn crossing signals (2 long, one short, one long) are played using Function Key F5 for off-street private right of way travel. All sounds can be muted with Throttle Function Key F7 and volumes for each individual sound can be adjusted by changing decoder CVs. Function Keys F0, F1, F3 and F6 are reserved for the TCS M4T™ functions.

## Addendum-Installing Digitrax® Sound Projects



Digitrax<sup>®</sup> format Sound Project files include software to command the SFX sound decoder, sound clips in standard Microsoft<sup>®</sup> WAVE file format, and other control information. The Sound Project file is loaded into the decoder using Digitrax<sup>®</sup> SoundLoader<sup>™</sup> software and a PR-2 or PR-3 hardware interface between the decoder and the PC. The All-Electric PCC Streetcar Sound Project (file name PCC-II.spj) is loaded into a Digitrax<sup>®</sup> SFX sound decoder. The file is available from my web site (www.fnbcreations.net/tractionfan). For those individuals not wanting to invest in the PR-2<sup>™</sup> or PR-3<sup>™</sup>

interface I offer to load, without charge, my All-Electric PCC Sound project onto a provided SFX sound decoder. Contact me at tractionfan@aol.com for further information.

| DCC Throttle Function Key Definitions |   |  |
|---------------------------------------|---|--|
| F0                                    | Headlight (used by M4T Motor Decoder)     |  |
| F1                                    | Inside Lights (used by M4T Motor Decoder) |  |
| F2                                    | Two Trolley Gongs                         |  |
| F3                                    | Activate F6 Auto Stop/Start (M4T)         |  |
| F4                                    | Open Door (F4-ON), Close Door (F4-OFF)    |  |
|                                       | or Track Squeals if car is in motion      |  |
| F5                                    | Crossing Horn Sequence                    |  |
| F6                                    | Auto Stop/Start (M4T)                     |  |
| F7                                    | Mute all sounds when ON                   |  |

| SFX Decoder defined CV's |  |  |  |
|--------------------------|--|--|--|
| CV58                     | Master Volume                            |  |  |
| CV60                     | Sound Scheme (MUST BE 0)                 |  |  |
| CV132                    | Controller Notch Rate                    |  |  |
| CV135                    | Volume when Muted                        |  |  |
| CV140                    | Motor Generator Volume (1=turnoff sound) |  |  |
| CV141                    | Door Sounds Volume (1=turnoff sound)     |  |  |
| CV142                    | Gong Volume (1=turnoff sound)            |  |  |
| CV143                    | Squeal Volume (1=turnoff sound)          |  |  |
| CV144                    | Voice Volume (1=turnoff sound)           |  |  |
| CV145                    | Track Sounds Volume (1=turnoff sound)    |  |  |
| CV146                    | Horn Volume (1=turnoff sound)            |  |  |
| CV147                    | Gong Selection (1=FLine, other = PTM)    |  |  |

| References and Resources          |  |   |  |  |
|-----------------------------------|--|---|--|--|
| ltem                              | Manufacturer                                   | Source  |  |  |
| HO All-Electric PCC car           | Bowser®  | Bowser-Trains <sup>®</sup> , CustomTraxx <sup>®</sup> |  |  |
|                                   |  | (http://home.earthlink.net/~traxx/link.htm) and       |  |  |
|                                   | (www.bowser-trains.com                         | others  |  |  |
| 0.62" round 8 ohm speaker,        | Tonys Dream Speaker,                           | Tony's Train Exchange <sup>®</sup> –                  |  |  |
| e.g., TDS 0.63 Dia Speaker        | (tds063), and others                           | (www.tonystrains.com, American Hobby                  |  |  |
|                                   |  | Distributors, UlrichModels®                           |  |  |
|                                   |  | (www.ulrichmodels.biz) and others                     |  |  |
| SFX004 Soundbug™ decoder          | _  | Tony's Train Exchange® -                              |  |  |
|                                   | Digitrax, Inc. <sup>®</sup> , www.digitrax.com | www.tonystrains.com, and others                       |  |  |
| PR2 or PR3 Interface with         |  | Tony's Train Exchange® -                              |  |  |
| SoundLoader <sup>®</sup> software |  | www.tonystrains.com, and others                       |  |  |

### DCC Sounds for the Bowser PCC Streetcar Model

| References and Resources   |  |   |  |  |  |
|--|--|---|--|--|--|
| Item   | Manufacturer                                 | Source  |  |  |  |
| TCS M4T custom motor decoder                                     | Train Control Systems® (TCS), www.tcsdcc.com | TCS, CustomTraxx <sup>®</sup> and others                          |  |  |  |
|  |  | Disitus work site County Done t                                   |  |  |  |
| All-Electric PCC Sound Project,<br>File: "PCC-II.spj" containing | Developed by the author                      | Digitrax website SoundDepot (http://digitrax.com/sounddepot.php), |  |  |  |
| sounds and software  |  | or authors web site (see below)                                   |  |  |  |
| Authors Web Site   | www.fnbcreations.net/projects.htm            |   |  |  |  |
| Authors email address  | tractionfan@aol.com                          |   |  |  |  |
| CustomTraxx  | http://home.earthlink.net/~traxx/link.htm    |   |  |  |  |
| Yahoo DigitraxSound group  | http://groups.yahoo.com/group/digitraxsound  |   |  |  |  |
| Philadelphia Trolley Museum                                      | http://www.pa-trolley.org/                   |   |  |  |  |

Footnote 1 The ownership of the original sounds provided by CustomTraxx® and the Philadelphia Trolley Museum® is retained by those organizations. Copying or reproduction of those original sounds is prohibited without written permission of the owners.

Footnote 2 SPJHelper<sup>©</sup> is a software tool to enable construction of SFX Sound Project software. It operates in two different modes: one for developing simple sound projects using graphical drag and drop and pull-down menu selections; and another mode for aiding experienced programmers for easy access to the necessary tools. SPJHelper<sup>©</sup> is available without charge from the Author's web page (www.fnbcreations.net/projects.htm)